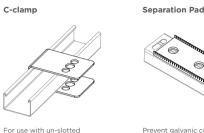
ACCESSORIES

runas.



Prevent galvanic corrosion between two dissimilar metals.

0

6

Contact CMP for more information regarding accessories and substrates.



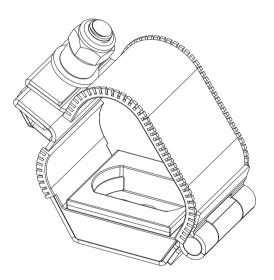
Please refer to local PPE regulations.

www.cmp-products.com

Cable Cleat Specification							
Name	Туре	Material	Certification	Size Range	Temp Range	Liner Type	Bolt(s)*
PATRIOT	SDSS	Stainless Steel	IEC 61914	17 - 128mm in 24 sizes Trefoil Formation	-50°C to +60°C	Low Smoke & Fume (LSF) Zero Halogen (LSOH) & Phosphorus Free Polymer	2 x Outer M10 or 1 x Central M10
SOVEREIGN	HDSS	Stainless Steel					2 x Outer M10 or 1 x Central M12
HURON	LDAL	Aluminium		19 - 128mm in 23 sizes Trefoil Formation			2 x Outer M10 or
RELIANCE	SDAL	Aluminium					1 x Central M10
SAPPHIRE	SHDSS	Stainless Steel		19 - 150mm in 13 sizes Single / Parallel Formation			2 x Outer M10 or 1 x Central M12

HINGED CABLE CLEATS

PATRIOT SDSS HURON LDAL **RELIANCE SDAL** SOVEREIGN HDSS SAPPHIRE SHDSS



All products are short-circuit tested. Please visit www.cmp-products.com for further details.

Note: Fixings not included. For more information on fixings please visit www.cmp-products.com and download the Cleat Fixing Pack data sheet. Any other gueries please contact CMP via email customerservices@cmp-products.com

There are no restrictions on the mounting orientation of the cleats.

* The number of bolts used is based on individual site specification.

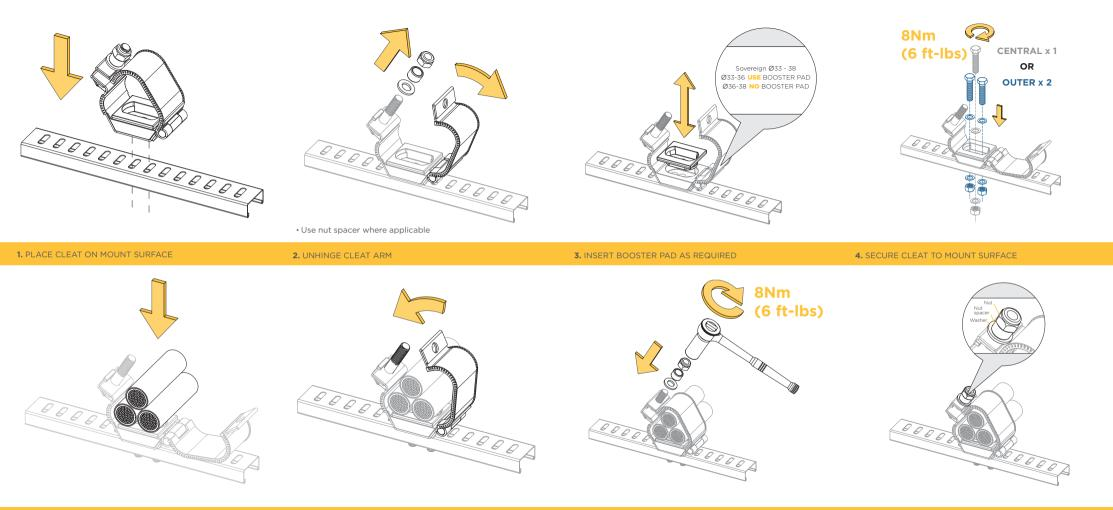
Tel: +44 (0) 191 265 7411 Fax: +44 (0) 1670 715 646 E-mail: customerservices@cmp-products.com

© Copyright CMP Products Limited 2017. All rights reserved.

FI543 REV 4 10/20

GLOBAL





5. LAY CABLES IN CLEAT

6. CLOSE CLEAT ARM

7. TIGHTEN MOUTH BOLT NUT

8. INSTALLED CLEAT